
## AR91.60-P-0660Q 209

MODEL



1 Bolts 2 Driver airbag unit 3 Electrical connector for multifunction steering wheel

P91.60-2456-08

4.12.09

Driver airbag ignition squib 1 R12/13 R12/14 Driver airbag ignition squib 2

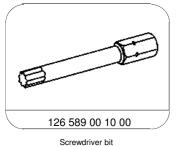
## **Modification notes**

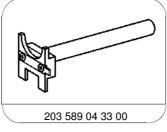
3.3.04 "Disconnect/connect battery ground line" removed

XX	Remove/install		
⚠ Danger!	<b>Risk of injury</b> caused by performing testing or repair work on airbag or emergency tensioning retractor units.	r repair work on airbag or emergency facing up; do not expose to temperatures	
۲	Notes on performing repair, body work and welding on vehicles with airbags and ETR units		AH91.00-P-0002-01M
	Assessment of airbag and belt tensioner units in accident vehicles		AH91.00-P-0006-01B
i	Legal requirements on handling and storing airbags and emergency tensioning retractor units		AH91.00-P-0004-01A
1	Switch off ignition, detach transmitter key from electronic ignition switch control unit	<b>I</b> On vehicles with Keyless Go, code 889: Press Keyless Go start/stop button repeatedly until ignition is switched off. Remove transmitter key from vehicle and store it at a location beyond its transmission range (minimum distance 2 m).	
2	Remove bolts (1)	Imm   Imm	*BA91.60-P-1001-01A *126589001000
3	Lift driver airbag unit (2) and release electrical connectors at driver airbag ignition squib 1 (R12/13) and driver airbag ignition squib 2 (R12/14)	<b>i</b> Electrical connectors of driver airbag ignition squib 1 (R12/13) and of driver airbag ignition squib 2 (R12/14) are color coded.	*203589043300
4	Disconnect multifunction steering wheel electrical connector (3)		
5	Remove driver airbag unit (2)	i If the driver airbag unit (2) is replaced, it must be disposed of correctly. Refer to: ↓ Make airbag units unusable (not (▲) (=) (D)	1
₩°0S		Notes on disposing of airbag and emergency tensioning retractor units	OS91.00-P-0001-01A
6	Install in the reverse order		
7 🆛 A D	Connect STAR DIAGNOSIS, read out and erase fault memory Connect STAR DIAGNOSIS and read out fault memory		AD00.00-P-2000-04A
		STAR DIAGNOSIS diagnosis system	

## Nm Airbag

Number	Designation		Туре 209.3	Туре 209.4
BA91.60-P-1001-01A	Bolt, airbag to steering wheel	Nm	8	8





Removal lever