

SM77.31-P-0002-01A Glue fold seam to tension cable

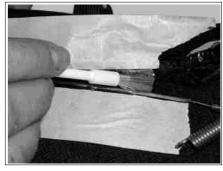
1 Mask off area not to be bonded using adhesive tape.



P77.31-2238-01



P77.31-2223-01



P77.31-2239-01



P77.31-2229-01

2 Mix adhesive.

 \boxed{i} Adhesive (2) and hardener (3) are both included in the package. Remove plastic slider and mix components with the package closed.

3 Put adhesive on a clean underlay.

4 Apply adhesive with brush supplied.

5 Set adhesive seam.

 \fbox{i} Allow adhesive seam to harden for min. 5 hours. Do not apply any stress to the bond.